GLOBAL BANKS – WHERE WE STAND

Investment PZENA Management

December 2023 For Financial Advisor Use Only

Our Global Focused Value strategy currently has a weighting of approximately 26% in financials overall. Nearly 40% of that exposure is invested in diversified financials not defined as banks by GICS, including insurers, asset/wealth managers and other financial institutions. The remaining 60% of our financials exposure is in banks, which-at 7.5x forward earnings-are currently the cheapest industry in the MSCI AC World Index, trading at roughly a 50% discount to the market.¹ We believe this valuation is unwarranted; to explain where we stand, it's worth reviewing how we arrived here.





Source: FactSet, Pzena analysis

Banks hit a sweet spot during the 2021/22 postpandemic rebound. Economic activity picked up, boosting loan demand, while long-term interest rates started rising with inflation, resulting in wider net interest spreads. Many lenders posted record net interest income (NII) in FY22, while investment banking and trading revenue surged due to a flurry of capital markets activity.

Exhibit 2 RISING NET INTEREST INCOME

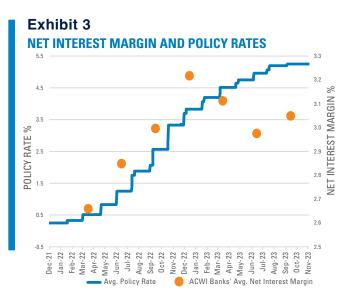


Source: FactSet, Pzena analysis

Simple average of Euro, UK, US, Japan, and Hong Kong 10-year benchmark bond yields

Bank stocks held in our Global Focused Value (GFV) strategy as of 9/30/2023. Includes Wells Fargo, Citigroup, ING Groep, HSBC, Resona, BofA, Barclays, NatWest Group, Shinhan Financial, and Standard Chartered; aggregate NII in USD

Sentiment began to shift, souring throughout 2022. Central bankers rapidly tightened monetary policy to combat inflation, prompting a rise in shortterm interest rates, i.e., higher funding costs for consumer/commercial banks. It took time for this to impact banks' profitability, as deposits proved to be remarkably sticky, but net interest margins (NIM) eventually started to level off.



*Simple average of ECB, BoE, US Fed., and Hong Kong policy rates; simple average of banks' NIMs

Source: FactSet, Pzena analysis

Despite the rise of deposit betas, which was to be expected given the rate environment, banks were still generating their highest returns on capital in the post-GFC era, while credit remained benign. Investors' moods shifted abruptly in early 2023 when the regional banking crisis unfolded in the US – events we assessed to have little to no bearing on our global value portfolio's bank holdings. Shares sold off nonetheless, and the industry has essentially traded sideways ever since. Indeed, returns on equity (ROE) are up 16% from pre-pandemic levels, while shares are effectively flat.

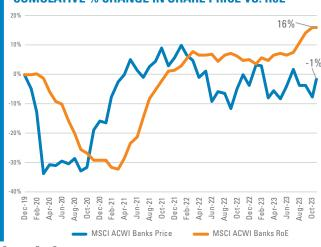


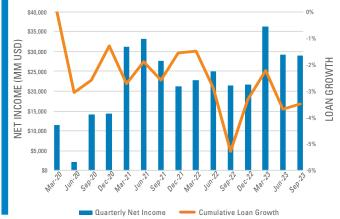
Exhibit 4 CUMULATIVE % CHANGE IN SHARE PRICE VS. RoE

Source: FactSet

Investors are now predominantly concerned about 1) continued and persistent net interest margin (NIM) pressure, 2) an end to the current credit cycle, which would mean higher default rates, and 3) the uncertainty around proposed legislation – specifically Basel III endgame.

Barring a severe global recession, banks' core lending operations should remain highly profitable regardless of the future direction of interest rates. Our banks' earnings are up materially from pre-pandemic levels, while their loan books have shrunk. None of our banks are currently observing material adverse credit developments, even via their early detection systems, but higher earnings on smaller balance sheets allows for more loss-absorbing capacity should asset quality decline.

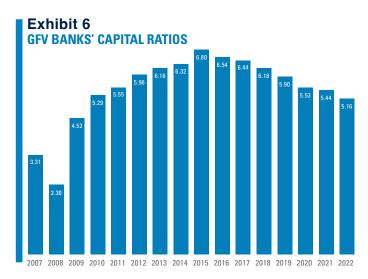
Exhibit 5 GFV BANKS - NET INCOME VS. LOAN GROWTH



*Bank stocks held in our Global Focused Value (GFV) strategy as of 9/30/2023. Includes Wells Fargo, Citigroup, ING Groep, HSBC, Resona, BofA, Barclays, NatWest, Shinhan, and Standard Chartered. Aggregate NI and loan growth in USD.

Source: FactSet

Even if macro conditions deteriorate, and credit quality consequently worsens, the banks in our portfolio are extremely well capitalized and more than adequately provisioned for rising defaults/non-performing loan (NPL) formation, having built up significant buffers in accordance with post-Global Financial Crisis (GFC) regulations. In fact, capital positions are materially stronger today than at the end of 2007, just before the GFC. Common Equity Tier 1 (CET1) ratios are also higher today than in 2019, just before the COVID-19 economic shock (CET1 data isn't available before 2014, and thus, not comparable to the GFC era).



*Capital ratio is calculated as the simple average of tangible common equity / tangible assets (excluding Resona due to unavailable data)

Bank stocks held in our Global Focused Value (GFV) strategy as of 9/30/2023. Source: FactSet While we are cognizant of certain risks, including potential future regulation, global banks' NTM forward multiple of 7.5x falls within the first percentile of monthly data going back 20 years. Relative to the market, the industry has rarely been cheaper over the past 20 years. Our specific holdings are trading at 6.8x FY24 earnings, on average, compared to a multiple of 15.6x for the broad index².

Exhibit 7



Source: FactSet, Pzena analysis

Each of our 10 bank holdings have idiosyncratic catalysts that we believe will lead to a re-rating of their share prices. Both Citigroup and HSBC - trading at double-digit earnings yields and below the net value of their assets - have material cost opportunities available, with the former in the midst of a major restructuring. We believe regulatory risk is priced into Wells Fargo shares, as management awaits the lifting of the Fed-mandated asset cap; in the interim, the bank is generating a 14% return on tangible equity (RoTE) and buying back stock. Growing excess capital positions at ING and NatWest portend well for future shareholder returns, while UK lender Barclays should benefit from an anticipated rebound in investment banking activity. Despite near-term earnings pressure, our banks broadly remain overcapitalized, as evidenced by an expected total yield (buybacks + dividends) north of 10% from FY23-25. With our Global Focused Value banks trading at just 76% of their tangible book values and 5x our estimate of their normal earnings power, we believe the inherent risks are largely priced into the stocks.

Our non-bank financial positions have similarly strong investment cases. One of the most compelling is Swiss wealth management giant UBS, given its valuation assumes little to no value accretion from the Credit Suisse acquisition. In our view, while the integration of Credit Suisse will be a long and complex process. the earnings upside is substantial, even considering the inherent execution risk. Life insurers Equitable Holdings and MetLife have been unduly punished due to their commercial real estate exposures, which we believe are of much higher quality than investors assume. Given the material earnings tailwind from higher interest rates - a decade in the making - and improving mortality trends, we believe both insurers are poised to outperform. European asset manager Amundi, which has a best-in-class distribution network, continues to take market share in the current environment despite having been impacted by weak market conditions and asset flows in Europe, which are not expected to persist. Meanwhile, Capital One, which is more exposed to subprime borrowers, is trading at approximately 4.2x our estimate of normal earnings, largely due to concerns over credit quality, which we believe to be unwarranted given normal levels of charge-offs and management's commentary that credit conditions are stable.

While global financial institutions certainly face a host of macroeconomic challenges, we don't believe the broad sector should be trading near GFC/European sovereign debt crisis/COVID-19 levels. Specifically, we maintain high conviction in our financial holdings, which are diversified, extremely well capitalized, and trading at a 15% forward earnings yield today.³

Source: FactSet
Source: FactSet



+1.347.643.0912





DISCLOSURES:

These materials are intended solely for informational purposes. The views expressed reflect the current views of Pzena Investment Management, LLC ("PIM") as of the date hereof and are subject to change. PIM is a registered investment adviser registered with the United States Securities and Exchange Commission. PIM does not undertake to advise you of any changes in the views expressed herein. There is no guarantee that any projection, forecast, or opinion in this material will be realized. Past performance is not indicative of future results.

All investments involve risk, including loss of principal. The price of equity securities may rise or fall because of economic or political changes or changes in a company's financial condition, sometimes rapidly or unpredictably. Investments in foreign securities involve political, economic and currency risks, greater volatility and differences in accounting methods. These risks are greater for investments in Emerging Markets. Investments in small-cap or mid-cap companies involve additional risks such as limited liquidity and greater volatility than larger companies. PIM's strategies emphasize a "value" style of investing, which targets undervalued companies with characteristics for improved valuations. This style of investing is subject to the risk that the valuations never improve or that returns on "value" securities may not move in tandem with the returns on other styles of investing or the stock market in general.

This document does not constitute a current or past recommendation, an offer, or solicitation of an offer to purchase any securities or provide investment advisory services and should not be construed as such. The information contained herein is general in nature and does not constitute legal, tax, or investment advice. PIM does not make any warranty, express or implied, as to the information's accuracy or completeness. Prospective investors are encouraged to consult their own professional advisers as to the implications of making an investment in any securities or investment advisory services.

The specific portfolio securities discussed in this presentation were selected from securities in one or more of our strategies and were not selected based on performance. They do not represent all of the securities purchased or sold for our client accounts during any particular period, and it should not be assumed that investments in such securities were or will be profitable. PIM is a discretionary investment manager and does not make "recommendations" to buy or sell any securities. There is no assurance that any securities discussed herein remain in our portfolios at the time you receive this presentation or that securities sold have not been repurchased.

© Pzena Investment Management, LLC, 2023. All rights reserved.